## Basic boating for the Marine Scientist

- Understand "licensing" levels
- Need to know vessel terminology
- Need to know basic knots
- Expect a strong "culture of safety" in the workplace

- Nothing replaces experience ask when unsure on a field trip, pay attention to what your boat operators do
- We will offer hands-on vessel operation experience soon, possibly on Precep Day. How many would be interested?

## "I have a boating license" — what does that mean?

All states require a "Safe Boating License" to operate any motorboat

- Does not actually require any operating experience! Odd but true.
- 8 hours USCG endorsed course offered many places and even on-line
  - Basic boat safety
  - Vessel types
  - Terminology
  - "Rules of the Road"
- This is NOT a "Captain's License" and does not allow someone to take passengers "for hire"
- All marine scientists conducting field work should seek this license


## Versus

#### A "USCG merchant mariner credential" (USCG captain's license)

- Many levels and waters of operation from "6-pack" to cruise ship captain
  - The license you are eligible to test for is based on your experience
- Requires test preparation time equivalent to 20 150 college credits
- Allows operation on vessels taking "passengers for hire"
- Marine scientists with their own reasonable level of boating experience should consider this if interested in serving on a field support team as a career like what you see your MFS staff here do

# Things that drive a professional captain crazy – don't do them.

- Being late to the boat
- Being unprepared for the conditions
- Being loud or yelling when nothing is wrong
  - Opposite Not speaking loudly when needed (which is often)
- Being "giddy" OK to have fun but keep maturity level and actions appropriate
- Being on your phone when you could be learning something instead or at least looking around at the coastal environment
- Slamming hatches shut or making any unnecessary loud noises
- Having your hands in your pockets during an operation or docking
- Not distributing your weight wisely on a small boat
- Sitting all the way on the bow or all the way at the stern of a small boat
- Many more we will add to this list for your reference<sup>©</sup>



Always reference the axis of the boat – even if the whole team is looking aft (back) and you want something moved toward (forward) bow you ask that is be **moved forward.** 



Ways to remember – Port and Left both have 4 letters.

Port wine is red.

Always reference the axis of the boat – even if the whole team is looking aft (back) and you want something moved toward (your right) you ask that it be **moved to the PORT side.** 

-5

### Useful boating knots

#### **Terminology**

Line: Nautical word for rope

Bitter end: free/loose end of the line

Standing end: attached or longer end of the line

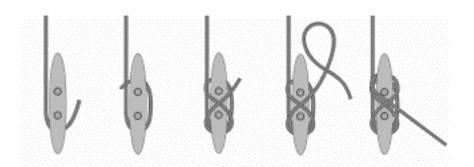
Bight: part of the line folded back on itself

Cleat: hardware used for securing a line, usually

metal with two horns

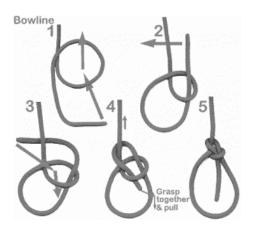
#### **Cleat hitch**

Use for securing a line to a cleat when docking or to prevent equipment from swinging.




#### **Bowline**

Creates a loop in the line that tightens under strain but is easy to untie. The loop can go through a ring or other opening. (Advanced skill: Tie with one hand)



#### **Overhand loop**

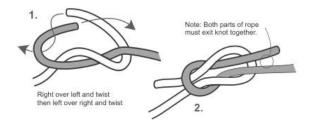
Creates a loop in the line that tightens under strain and is less likely to loosen when strain is released (preferred over a bowline if the line will be under variable tension)



### Useful boating knots

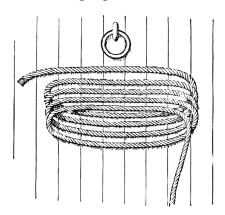
#### Square knot

Connects two lines (or two ends of the same line). Easy to untie. This knot is not secure when under strain and should only be used for tying items that will not be lifted (such as furled sails).



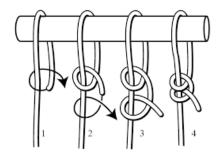
#### Faking a line

Laying a line on the deck of a ship in a way that will allow the line to run smoothly from its working end without tangling.



#### Half hitches

An overhand knot tied around a pole or line. Not secure on its own, but multiple half hitches can be used to secure the bitter end of another knot. Two half hitches around a pole is called a **clove hitch**.



#### Coiling a line

Used to store line to prevent twists or tangles in the line when it is next used.

